<u>Dealer Login</u>

0

Keyword search Woodman's PARTS PLUS.com Family owned since 1977								
PARTS	ACCESSORIES	MAINTENANCE	GRILLING	BLOWERS	GLASS	CHIMNEY	LIGHTING	
LOG SETS								

## Upland 107

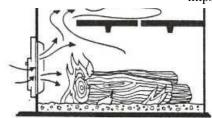


The Upland 107 is made of high quality cast iron. This stove is a combination airtight boxstove and fireplace. It has built-in baffle features that make it easy to convert from one mode to the other. The 107 has an offset flue collar for a wide variety of applications. The top of the stove offers a large cooking surface. Once the draft is set on this stove it can easily hold a fire for 10-14 hours.



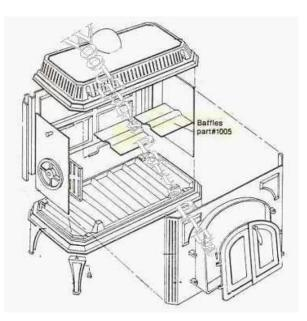






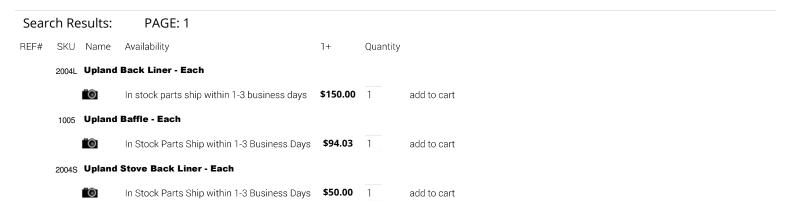
## Specifications:

Construction: All Cast Iron	Type: Combination "airtight" and fireplace
Height: 30.5"	Height w/o legs: 25"
Width: 20"	Length: 28"
Shipping Weight: 300 lbs.	Flue Diameter: 6"
Fuel: Seasoned hardwood maximum length 23"	7,500 to 9,500 cu. ft. (50,000 BTU)



Upland Wood Stove Parts Breakdown Larger Image (1)

Specific parts for this unit are no longer available. We <u>may</u> be able to assist you with generic parts. Call (603) 522-8216 for assistance, and provide manufacturer and model number.



Home | About Us | Contact Us | FAQ | Library | Dealer | Shipping | Privacy | Links | Reviews | Returns | Clearance | Gas Logs Sale | Power Equipment | Kerosene Products

©2019 WoodmansPartsPlus.com. All rights reserved.